

WX310 Tractor Mount Splitter Parts Manual

S/N 100001 & After



Foreword

EMB Mfg. has prepared this parts manual to assist customers in ordering quality OEM replacement parts.

Proper and regular service and replacing old, worn or broken parts with the correct Wallenstein parts are essential to prolonging the life of your Wallenstein product. Please refer to this manual before ordering any replacement parts.

All information contained in this parts manual is based on the latest product specification available at the time of printing this manual. If your product differs from the specifications contained within this manual contact EMB Mfg. for information.

EMB reserves the right to alter specifications on their products at any time.

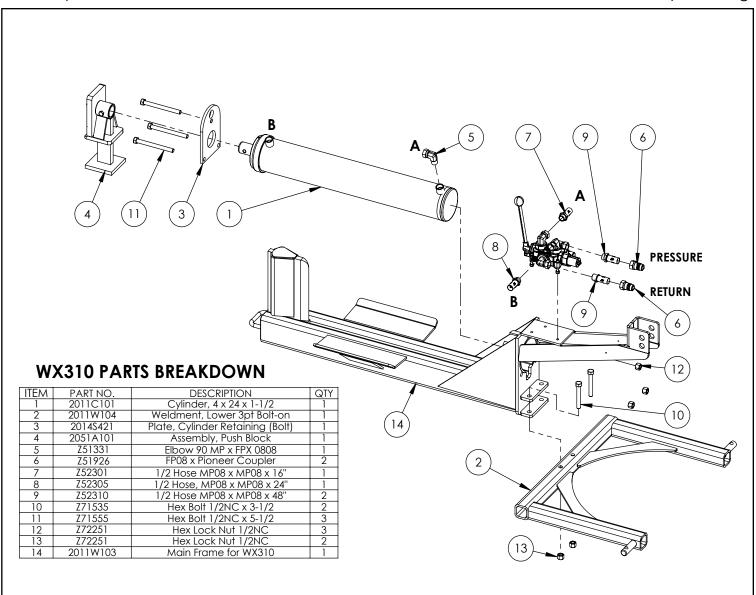
Reproduction of this parts manual of any kind is prohibited without prior written permission from EMB Mfg.

Note: Products with factory installed light kits will have a VIN number included. The last <u>six</u> numbers of this VIN number are the splitters serial number

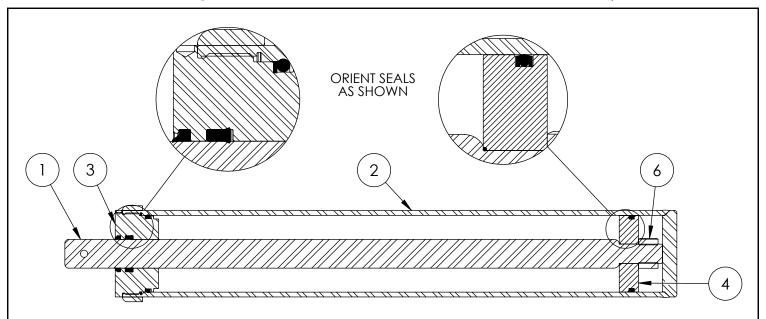
Example: 2E9US1112BSXXXXXX

Table of Contents

Main Parts	4
Cylinder	5
Valve Assembly	6
Valve and Fittings	7
Decal Breakdown	8



Page 4 May 2011

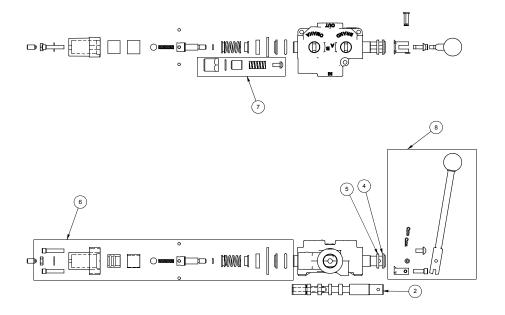


4" x 24" STROKE CYLINDER PARTS

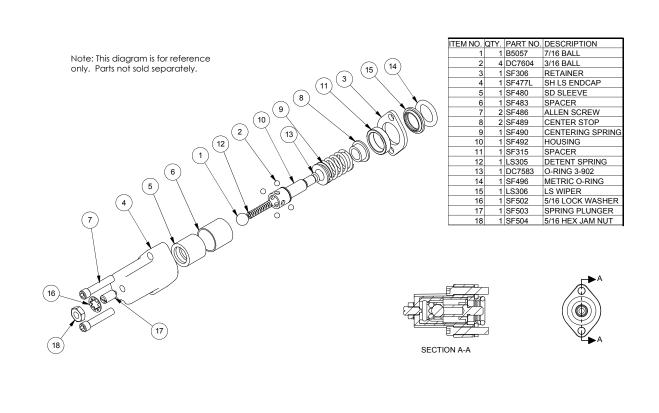
ITEM	PART NO.	Description	QTY.
1	2011C1012	Rod, 1-1/2 x 1	1
2	2011C1014	Barrel, 4"	1
3	G400-150SA	4" Bore x 1-1/2" Rod Gland	1
4	P100-400SA	4" Bore Piston	1
5	SLK-4015	Seal Kit, 4 x 1-1/2	1
6	Z72292G8	Hex Lock Nut 1NF Grade 8	1

May 2011 Page 5

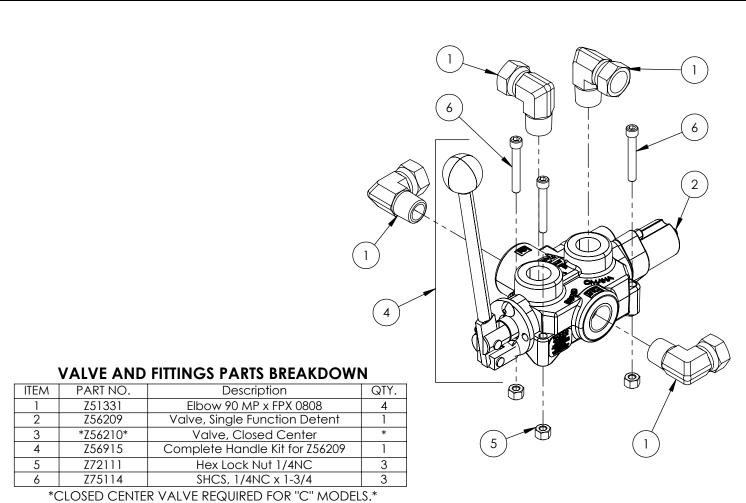
Valve Assembly



ITEM NO.	OTV	PART NO.	DESCRIPTION
1	1	AOCASTB	AO CASTING
	1		
3	1	LS304T4J	SPOOL
	_	P1740	NAME TAG
4	1	SF305	WIPER
5	1	SF304	QUAD RING
6	1	SUB-LS	SUB-LS
	1	B5057	7/16 BALL
	4	DC7604	3/16 BALL
	1	SF306	RETAINER
	1	SF477L	SH LS ENDCAP
	1	XDC672	LS SLEEVE
	1	SF483	SPACER
	2	SF486	ALLEN SCREW
	2	SF489	CENTER STOP
	1	SF490	CENTERING SPRING
	1	SF492	HOUSING
	1	SF315	SPACER
	1	LS305	DETENT SPRING
	1	DC7583	O-RING 3-902
	1	SF496	O-RING, BLUE, METRIC
	1	LS306	LS WIPER
	1	SF502	5/16 LOCK WASHER
	1	SF503	PLUNGER, SPRING
	1	SF504	5/16 HEX JAM NUT
7	1	SUB-R	RELIEF
	1	P1603	CAP NUT
	1	SF322	O-RING 2-016
	1	SF364A	ADJ. SCREW
	1	B505	SPRING
	1	SF361A	POPPET
8	1	Z56915	HANDLE KIT
	1	SF377	RETAINER
	1	SF376	SEAL RETAINER
	1	SF367A	CLEVIS
	1	SF368	HANDLE
	2	SF369	PIN
	2	P1767	PIN CLIP
	1	HP5	MACH. SCREW
	1	SF311	KNOB
	1	SF308	CAP SCREW
	1	SF303T4J	SPOOL
9	1	P1654	WARNING TAG
		1 100-	AININO IAG



Page 6 May 2011



Page 7 May 2011

WX310 Splitter Decals

Z94056



Z94067



Z94066

NOTE **APPLY OIL OR GREASE UNTIL PAINT IS REMOVED**

Z94019



Z94040



Z94039

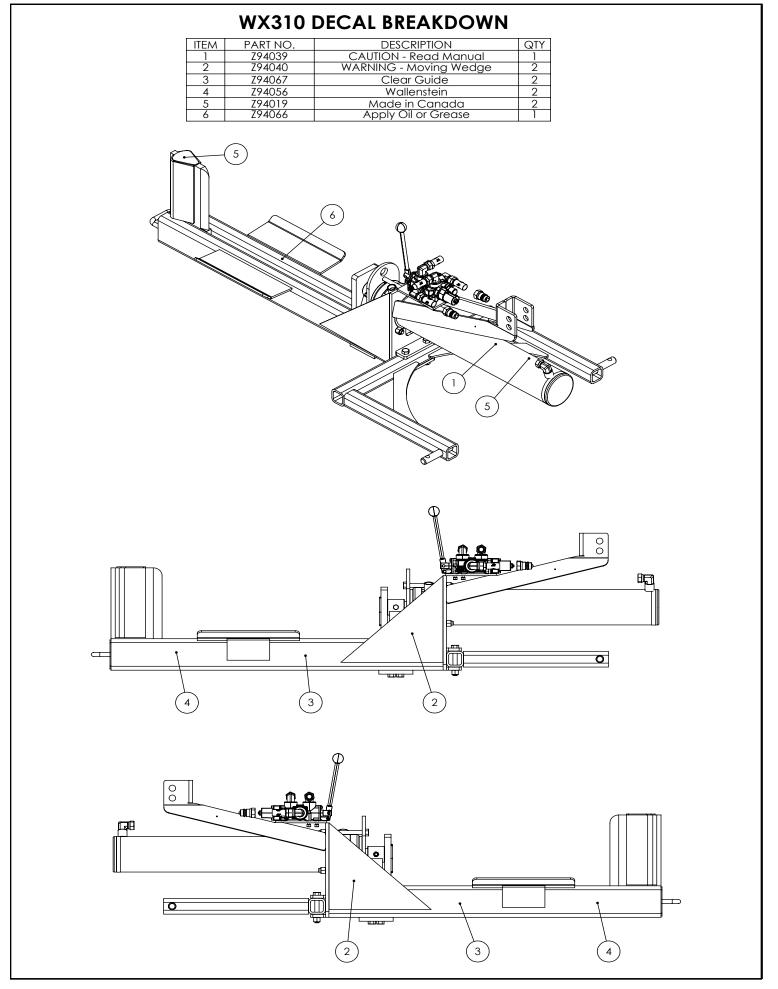


icy to prevent slipping or tripping.
Do not place hands or feet between log and wedge/stripper or base.
Keep all hydraulic components in good

working order. Stop engine when leaving splitter unattended.

Review safety instructions annually

Page 8 May 2011



Two Panel 3PH Splitter Decals

Z94019





Z94056



Z94119



Z94123

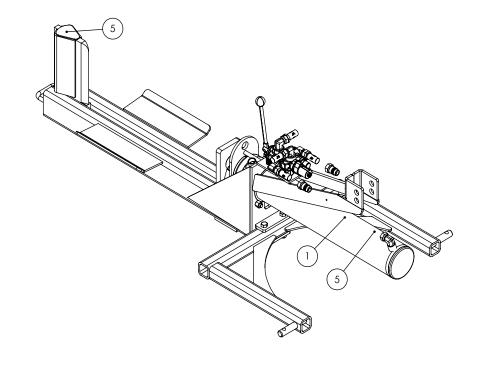


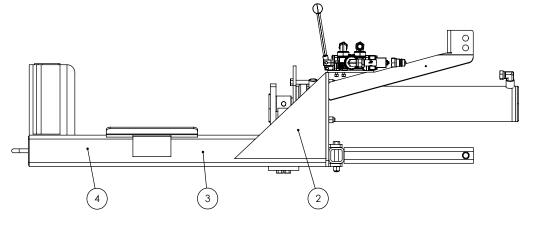
Z94124

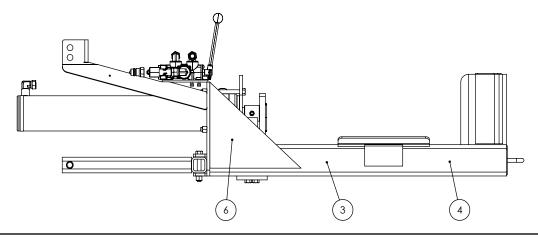


TWO PANEL WX310 DECAL BREAKDOWN

	ITEM	PART NO.	DESCRIPTION	QTY
	1	Z94119	CAUTION - Read Manual	1
1	2	Z94123	Keep Feet Back	1
	3	Z94067	Clear Guide	2
	4	Z94056	Wallenstein	2
	5	Z94019	Made in Canada	2
1	6	Z94124	Keep Hands Back	1









WALLENSTEIN Products Manufactured by:

EMB MFG Inc.

4144 Boomer Line St. Clements, Ontario Canada NOB 2M0 Phone: 1-877-695-9283

Fax: 519-699-4146 www.embmfg.com