

WX410 Skidsteer Splitter Parts Manual Prior to S/N 241072



Foreword

EMB Mfg. has prepared this parts manual to assist customers in ordering quality OEM replacement parts.

Proper and regular service and replacing old, worn or broken parts with the correct Wallenstein parts are essential to prolonging the life of your Wallenstein product. Please refer to this manual before ordering any replacement parts.

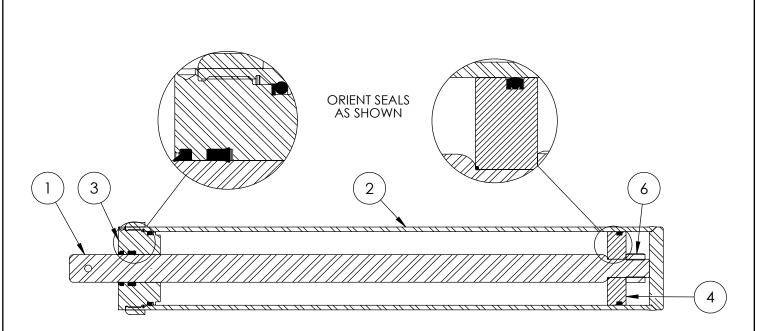
All information contained in this parts manual is based on the latest product specification available at the time of printing this manual. If your product differs from the specifications contained within this manual contact EMB Mfg. for information.

EMB reserves the right to alter specifications on their products at any time.

Reproduction of this parts manual of any kind is prohibited without prior written permission from EMB Mfg.

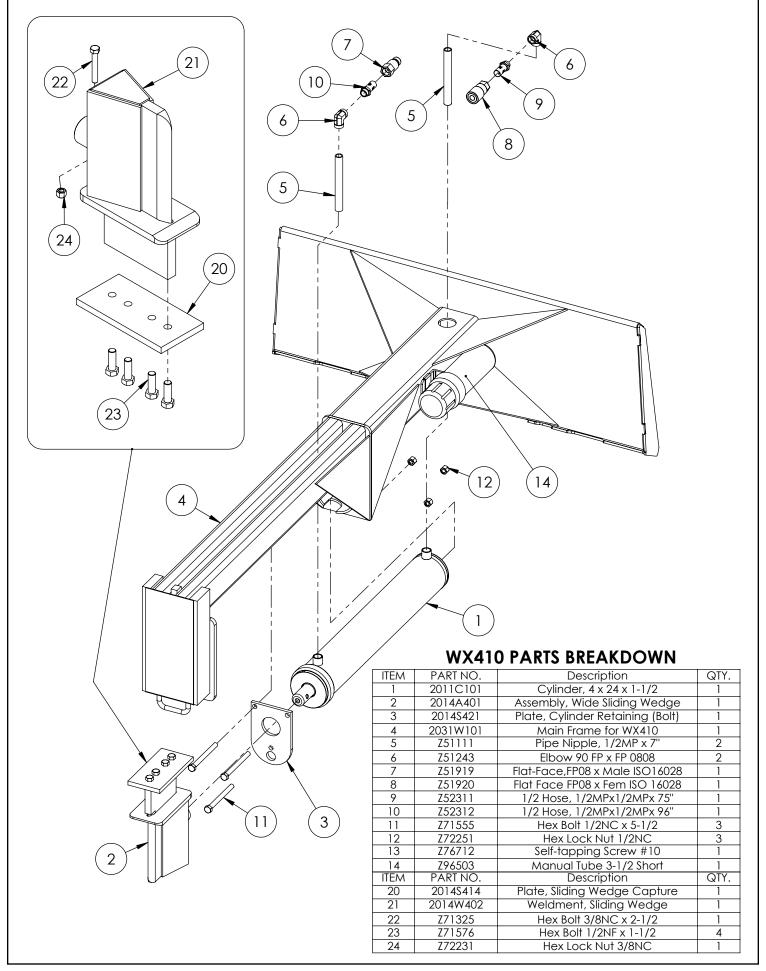
Table of Contents

Cylinder	4
Main Parts	5
Decal Breakdown	6



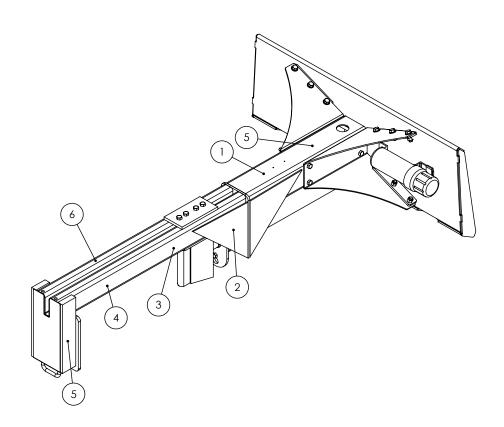
4" x 24" STROKE CYLINDER PARTS

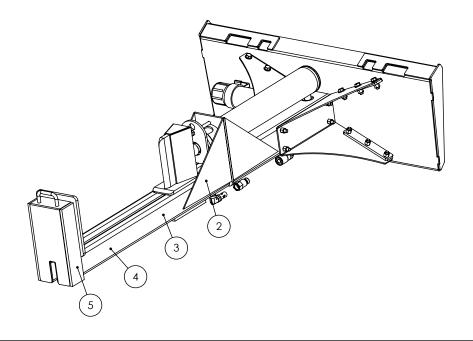
	D. D. D. T. L. O.		0.51
ITEM	PART NO.	Description	QIY.
1	2011C1012	Rod, 1-1/2 x 1	1
2	2011C1014	Barrel, 4"	1
3	G400-150SA	4" Bore x 1-1/2" Rod Gland	1
4	P100-400SA	4" Bore Piston	1
5	SLK-4015	Seal Kit, 4 x 1-1/2	1
6	Z72292G8	Hex Lock Nut 1NF Grade 8	1



WX410 DECAL BREAKDOWN

ITEM	PART NO.	DESCRIPTION	QTY
1	Z94039	CAUTION - Read Manual	1
2	Z94040	WARNING - Moving Wedge	2
3	Z94067	Clear Guide	2
4	Z94056	Wallenstein	2
5	Z94019	Made in Canada	3
6	Z94066	Apply Oil or Grease	1





Skidsteer Splitter Decals

Z94056



Z94067

Z94019





Z94066

NOTE **APPLY OIL OR GREASE** UNTIL PAINT IS REMOVED



Z94039 CAUTION **Read and understand Operator's Manual** before using. Move controls in neutral, stop engine, set park brake, remove ignition key and wait for all moving parts to stop before sevicing, adjusting, repairing or maintaining. Install boom lock pin before servicing, repairing or maintaining. Do not allow anyone within 20 ft of machine during operation. Keep children away. Wear appropriate safety gear including but not limited to face shield, heavy gloves and steel toed shoes with slip resistant soles. Operate only on level ground. Do not operate on hillsides or when the working area is cluttered, wet, muddy or icy to prevent slipping or tripping. Do not place hands or feet between log and wedge/stripper or base. Keep all hydraulic components in good working order. Stop engine when leaving splitter unattended. Review safety instructions annually. Z940



WALLENSTEIN Products Manufactured by:

EMB MFG Inc.

4144 Boomer Line St. Clements, Ontario Canada NOB 2M0 Phone: 1-877-695-9283 Fax: 519-699-4146 www.embmfg.com