

# EC3300 Generator Parts Manual

Prior to S/N 6710145



#### **Foreword**

EMB Mfg. has prepared this parts manual to assist customers in ordering quality OEM replacement parts.

Proper and regular service and replacing old, worn or broken parts with the correct Wallenstein parts are essential to prolonging the life of your Wallenstein product. Please refer to this manual before ordering any replacement parts.

All information contained in this parts manual is based on the latest product specification available at the time of printing this manual. If your product differs from the specifications contained within this manual contact EMB Mfg. for information.

EMB reserves the right to alter specifications on their products at any time.

Reproduction of this parts manual of any kind is prohibited without prior written permission from EMB Mfg.

**Note**: Log splitters with factory installed light kits will have a VIN number included. The last <u>six</u> numbers of this VIN number are the splitters serial number

Example: 2E9US1112BSXXXXXX

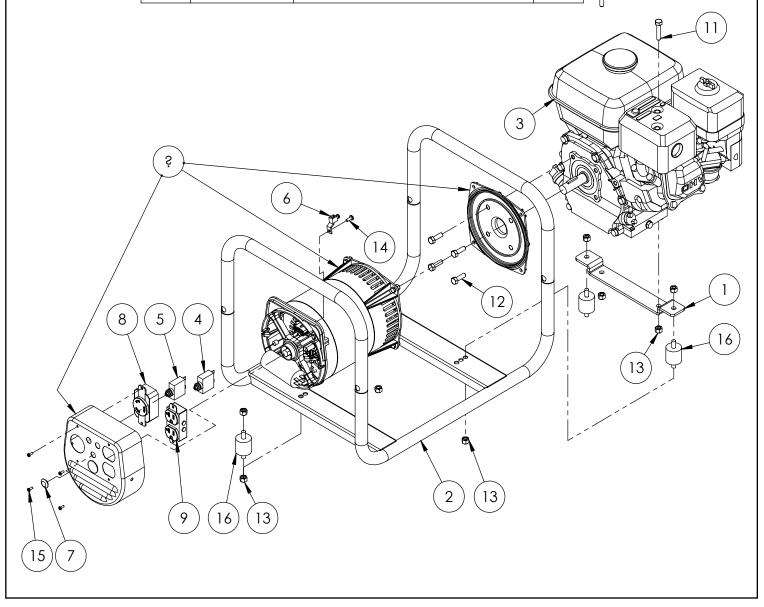
Serial Number

# **Table of Contents**

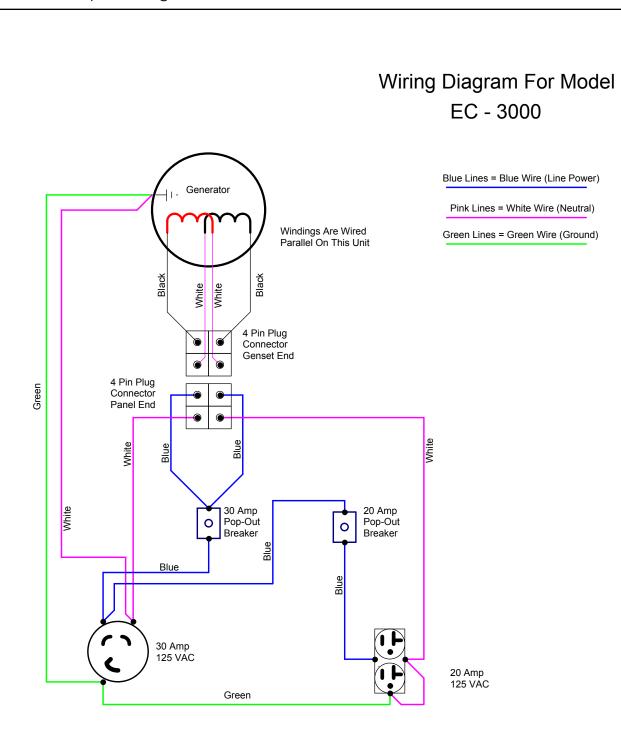
Main Parts	4
Wiring Diagram	Į
Alternator	7

### **EC3300 GENERATOR PARTS BREAKDOWN**

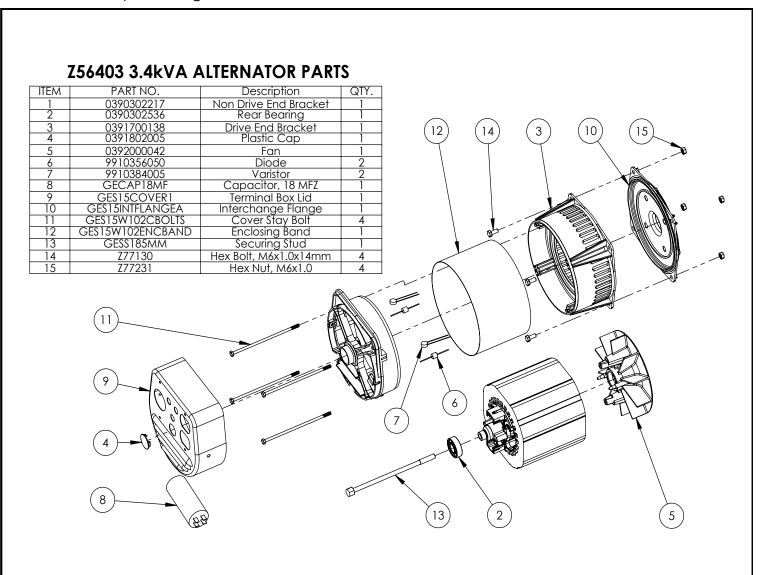
ITEM	PART NO.	Description	QTY.
1	4011L103	Bracket, Engine Mount	1
2	4011W101	Small EC Frame	1
3	Z47132	Honda GX200 Engine	1
4	Z62612	Popout Breaker, 20A	1
5	Z62614	Popout Breaker, 30A	1
6	Z62711	Grounding Terminal, 6-14	1
7	Z62813	Plug, #18	1
8	Z63404	Recp., 30A 125V L5-30	1
9	Z63406	Recp, 20A 125V 5-15R	1
10	Z65403	Alternator, 3.4kVA	1
11	Z71215	Hex Bolt, 5/16NC x 1-1/2	2
12	Z71274	Hex Bolt, 5/16NF x 1	4
13	Z72221	Hex Lock Nut 5/16NC	8
14	Z78303	Machine Screw #10NF x 1/2	1
15	Z78304	Machine Screw, #6NC x 3/8	4
16	Z79931	Rubber Mount	3



Page 4 Sept 2011



Sept 2011 Page 5



Sept 2011 Page 7



# **WALLENSTEIN Products Manufactured by:**

### EMB MFG Inc.

4144 Boomer Line St. Clements, Ontario Canada NOB 2M0 Phone: 1-877-695-9283

Fax: 519-699-4146 www.embmfg.com